

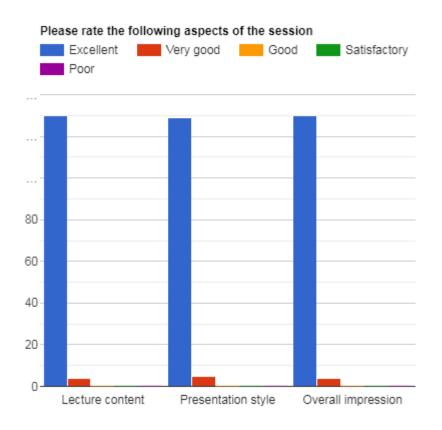
Summary Feedback

ST1 – ST4 Teaching Programme 2023

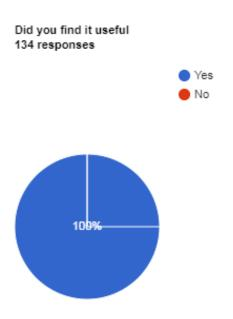
DKT FRCR 2B Viva – CNS (Session 2) (26th January 2023) Delivered By: (Sami Khan)

Summary Points:

- ST1-ST4 teaching programme 2023 Viva Session 2: 2 hours teaching time
- Total Attendees: 403 from 35 Countries (Algeria, Australia, Bahrain, Botswana, Dominica, Egypt, Ethiopia, Ghana, Hong Kong, India, Iraq, Ireland, Jordan, Kenya, Kuwait, Malaysia, Myanmar, Nepal, Nigeria, Oman, Pakistan, Poland, Qatar, Saudi Arabia, South Africa, Sri Lanka, Sudan, Tanzania, Turkey, UAE, UK, USA, Yemen, Zambia, Zimbabwe).
- Total feedback received from 134 participants



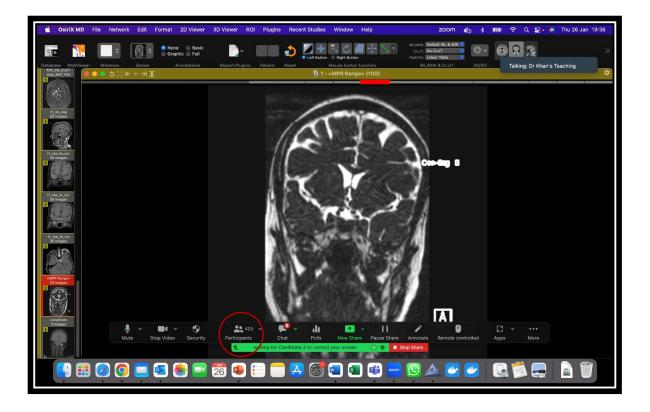
DKT FRCR 2B Viva - CNS (Session 2)



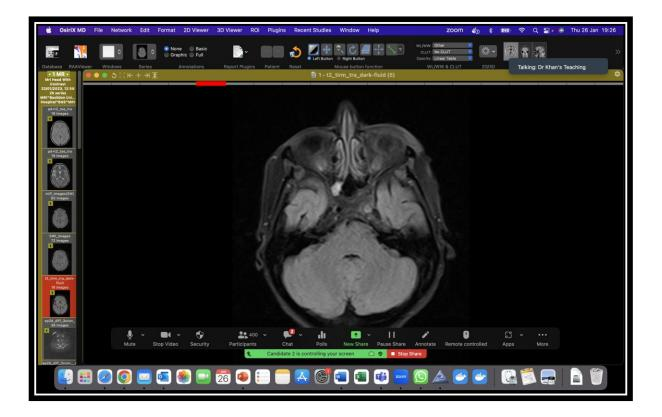
Testimonials

- DKT is doing a great job with regards to preparing the next generation of radiologists (Saudi Arabia).
- Great Cases, Good walkthrough of the anatomy as always, Thank you Sir (UK).
- Pace was perfect. Mixed discussion of pathology and anatomy basics were the best aspects (Malaysia).
- The CNS cases presented were great for exam preparation as well as everyday reporting (Saudi Arabia).
- Excellent teaching as always (Malaysia).
- Wow! (Egypt).
- Very useful and informative (Saudi Arabia).
- Very educative (Kenya).
- Impressive session (South Africa).
- Lovely (UAE).
- Brilliant presentation (UK).
- It was an excellent session.
- Awesome like always (Saudi Arabia).
- Great lecture loved it (Kenya).
- Very informative (UAE).
- Must attend session (India).
- Absolutely amazing (India).
- Very good effort (Pakistan).
- Excellent keep up the good work (Kenya).
- Great lecture (UAE).
- The session was helpful and excellent (Pakistan).
- Excellent session very satisfied.
- Insightful as always (UK).
- Excellent and marvelous (Pakistan).

- Excellent and very rich content (Nigeria).
- Everything is perfect (Pakistan).
- Excellent discussion (Pakistan).
- Very informative (UAE).
- Best (Pakistan).
- Very good, Thank you, sir! (Malaysia).
- Excellent explanation.
- Most valuable for 2B candidate.
- Viva cases are excellently chosen (Pakistan).
- Absolute PACE and interactive teaching, Case based learning (Saudi Arabia).
- Interesting cases (Kenya).
- Great session (Iraq).
- The discussion on dissection was very useful (Ireland).
- Interactive teaching.
- Informative, excellent (Malaysia).
- Clear, concise images and explanation (Kenya).
- Interactive session (UAE).
- I liked the way of thinking and description (Saudi Arabia).
- Explanation after each case are very useful (Pakistan).
- I loved it (Pakistan).
- Nice detailed explanation (India).
- I liked Dr Khan's explanation (Pakistan).
- All was perfect.
- Excellent cases and discussion (Egypt).
- Loved the cases with the anatomical correlation (Kenya).
- Excellent lecture (Saudi Arabia).
- Superb sessions (India).
- I liked the teaching and calmness of Khan sir (Nepal).
- Time for the candidate to tackle case, and Dr Khan's explanations with relevant anatomy/exam top tips were great (UK).
- I liked Dr. Khan's notes about the cases (Yemen).







=====XX=====XX======XX========